





Margin expansion and further backlog growth



Organic growth, yoy¹⁾: **0%**

€972M



Backlog Net Revenues

€3.7B

Organic growth, ytd¹⁾: +3%



Operating EBITA Margin²⁾

10.9%

(Q1'24: 10.7%)

¹⁾ Underlying growth excl. impact of FX, acquisitions, footprint reductions, winddowns or divestments.

²⁾ EBITA excluding restructuring, integration, acquisition & divestment costs



Global Business Areas: Resilience

Strong order intake and pipeline with a growing advisory role

Geographical Net Revenue split Q1 2025 Americas UK & Cont Europe Backlog Organic growth ytd 10.0%

Order intake and pipeline drivers



US, LATAM State Govt

Water optimization



10/10

US, Netherlands
CalOES¹⁾,
Waterschap
Rivierenland



Germany, US TenneT, Amprion

Market developments

- Increased activity in the US Water market changing regulations and funding schemes
- \$400B+ investment need over 20yrs to protect US from rising sea level²⁾
- Backlog of 2,600GW to interconnect to grid in US
- €100B of €500B German infrastructure fund is allocated to Energy Transition

Energy Transition
Client: Confidential | US
Enabling clean energy
transition by delivering expert
engineering, procurement and
construction solutions, ensuring
seamless grid integration

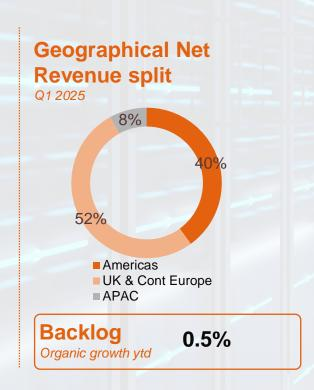
¹⁾ California Governor's Office of Emergency Services

²⁾ ClimateCosts2040 Report.pdf



Global Business Areas: Places

Well-positioned to benefit from investments in technology, pharma and decarbonization



Order intake and pipeline drivers **North America** Pharma. Automotive Industrial **Facilities** Europe **Data Centers** Technology Global Government buildings / facilities Public

Market developments

- ~\$230B new Pharma investments ytd in US incl. J&J, Novartis, Eli Lilly¹⁾
- >€24B investments in 5yrs expected in Germany for colocation data centers²⁾
- \$20B budget allocation in British Columbia for public facilities over 3yrs³⁾



Facilities

¹⁾ Company announcements

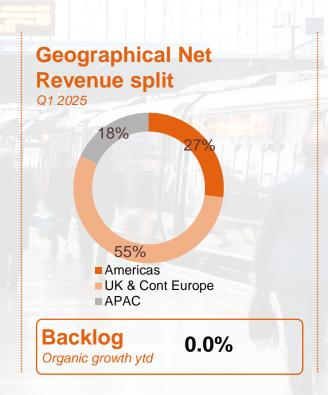
²⁾ Data Center Impact Report Deutschland 2024

³⁾ BC Gov News



Global Business Areas: Mobility

Well-positioned for growth as large projects ramp up, investments continue





Market developments

- Amtrak investments up by 50% in 2025 to ~\$7B¹⁾
- Deutsche Bahn requires
 €150B from the €500B
 infrastructure fund²⁾
- Arcadis <u>acquisition</u> of WSP Germany
- ~\$600B worth pipeline for global airport projects³⁾
- UK CSR⁴⁾ will announce long-term infra programs

Intelligent Rail
Client: Network Rail | UK
Delivering multidisciplinary advisory and engineering services, leveraging digital innovation to drive smarter investment decisions across major UK rail programs

¹⁾ Amtrak to become an efficient passenger rail operator

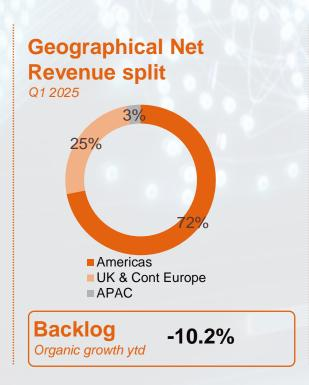
²⁾ On top of the existing €85B 10-year funding plan, source: Deutsche Bahn: Bedarf von 150 Milliarden Euro für Infrastruktur bis 2034 - DER SPIEGEL

³⁾ Global Airport Construction Report 2024



Global Business Areas: Intelligence

Maximizing value for clients through digital asset management



Order intake and pipeline drivers



North America Enterprise Asset Management (EAM),

Management (EAM) Enterprise Decision Analytics (EDA)



Technologies

North America HotSpot

Market developments

- Increasing need for comprehensive digital solutions for project prioritization and budget optimization
- US smart parking lot market projected to grow to \$7B by 2029, with a CAGR of >18%¹⁾





Global Business Areas: Mobility & Places

Unlocking significant new revenue opportunities in Germany through acquisitions

WSP Infrastructure Engineering GmbH

€30м

Transaction **Enterprise Value** 30 April

Deal closed

Significantly enhancing our prequalification position for Deutsche Bahn projects and unlocking growth potential for signaling in the German market

KUA Group

€70м

19 March

Transaction **Enterprise Value** Deal closed

Significantly enhancing our data center position in the European market to 400+ experts, leveraging Arcadis' reach and digital tools

Complementarity driving synergy wins: supported by global expertise within GECs High growth opportunity: increasing Arcadis' presence in high growth German market


© Arcadis 2025 | Arcadis Q1 2025 Trading Update





Financial Results

Virginie Duperat-Vergne CFO





Continued operating margin expansion

First quarter 2025 results

€972M

Q1'24: €968M

Net Revenue

Organic growth yoy¹⁾: 0%

10.9%

Q1'24: 10.7%

Operating EBITA margin²⁾

2.8%

Organic Backlog growth ytd1)



- Stable Net Revenues year-on-year
- Strong performance US and Germany
- Slowdown infra spending UK and Australia, volatility in clients' short-term spending due to government uncertainty
- Margin expansion from improved project portfolio, continued strategic investments
- Increased utilization Global Excellence Centers (GECs)
- Backlog at record high
- €22M non-operating costs: right-sizing and restructuring efforts UK and Australia

¹⁾ Underlying growth excl. impact of FX, acquisitions, footprint reductions, winddowns or divestments



Free Cash Flow generation in line with seasonality

First quarter 2025 results

12.9%

Q1'24: 11.6%

Net Working Capital %

€-138M

Q1'24: €-97M

Free cash flow¹⁾

€920M

FY'24: €739M

Net debt



- Days Sales Outstanding (DSO) was 67 days
- Planned ERP migration of remaining part of the North American business
- Free Cash Flow (FCF) in line with seasonal trends
- Year-on-year difference in FCF mostly driven by timing of some annual software payments

Solid demand in key areas offset by volatility in others



Organic growth 1):

4.0%

10.0%

Net Revenue

Backlog

- Strong demand in Germany, North America, Netherlands
- Repositioning towards highgrowth offerings: Water Optimization, Climate Adaptation, Energy Transition
- Phasing down of large remediation projects
- Changes in regulations drive new pipeline opportunities



Organic growth:

-2.7%

0.5%

Net Revenue

Backlog

- Decision making remains cautious in industrial manufacturing sector
- Good momentum public clients and data centers
- KUA acquisition in Germany completed
- Pipeline opportunities in pharma with new investments announced



Organic growth:

-1.9%

0.0%

Net Revenue

Backlog

- Existing projects ramp-down, new contracts in early rampup stage
- Strong demand in US, Germany, Netherlands
- WSP Germany acquisition completed
- Realign resources, reposition parts of business for larger projects



Organic growth: -0.5% -10.2%

Net Revenue

Backlog

- Strong demand Enterprise Asset Management (EAM) solution
- Delayed significant awards moderate growth
- Substantial wins for HotSpot provide visibility for the year
- Integrating Intelligence drives large-scale wins across GBAs

¹⁾ All organic growth figures on slide: Underlying growth excl. impact of FX, acquisitions, footprint reductions, winddowns or divestments. Growth figures are year-on-year for Net Revenues and year-to-date for Backlog





Wrap up

Alan Brookes CEO



On track to deliver 2024-26 strategic targets



Robust quarter demonstrating strength of our business

- Backlog at record high
- Sustained margin expansion driven by disciplined execution



Well-positioned for future

- Repositioning resources for successful ramp up of the large multi-year projects
- Investments and strategic acquisitions strengthening position in key markets
- Pipeline remains strong across all GBAs
- On track to deliver 2024-26 strategic targets





Q&A

Arcadis investors presentations, including on Water and PFAS are available at: arcadis.com/en/investors or accessible via QR-code



© Arcadis 2025 | Arcadis Q1 2025 Trading Update

Please see our upcoming IR events here



Disclaimer

Statements included in this presentation that are not historical facts (including any statements concerning investment objectives, other plans and objectives of management for future operations or economic performance, or assumptions or forecasts related there to) are forward-looking statements. These statements are only predictions and are not guarantees. Actual events or the results of our operations could differ materially from those expressed or implied in the forward-looking statements. Forward-looking statements are typically identified by the use of terms such as "may," "will", "should", "expect", "could", "intend", "plan", "anticipate", "estimate", "believe", "continue", "predict", "potential" or the negative of such terms and other comparable terminology.

The forward-looking statements are based upon our current expectations, plans, estimates, assumptions and beliefs that involve numerous risks and uncertainties. Assumptions relating to the foregoing involve judgments with respect to, among other things, future economic, competitive and market conditions and future business decisions, all of which are difficult or impossible to predict accurately and many of which are beyond our control. Although we believe that the expectations reflected in such forward-looking statements are based on reasonable assumptions, our actual results and performance could differ materially from those set forth in the forward-looking statements. The results as presented in this presentation are unaudited.